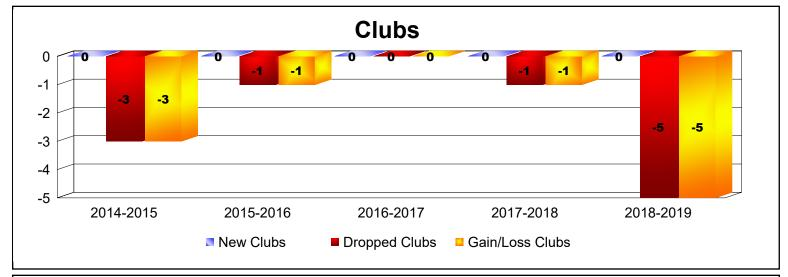
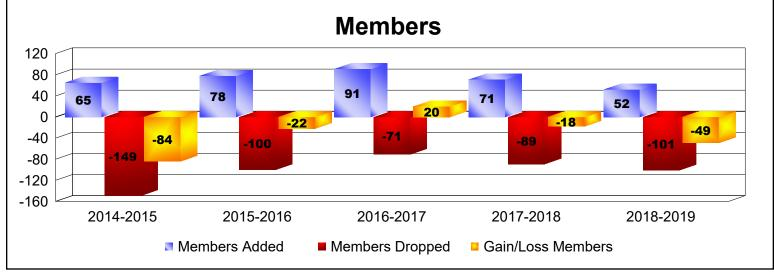
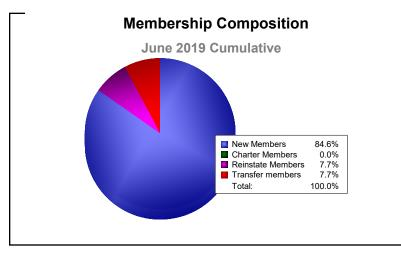
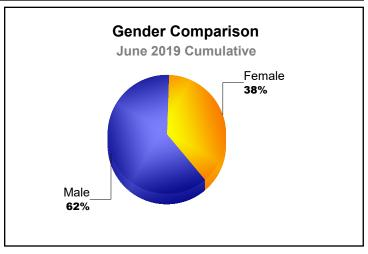
District 6 SE As of June 2019 Cumulative

Year	New Clubs	Dropped Clubs	Gain/ Loss Clubs	New Members	Charter Members	Reinstate Members	Transfer Members	Total Member Added	Total Members Dropped	Gain/ Loss Members
2014-2015	0	-3	-3	55	0	4	6	65	-149	-84
2015-2016	0	-1	-1	67	0	6	5	78	-100	-22
2016-2017	0	0	0	77	1	5	8	91	-71	20
2017-2018	0	-1	-1	67	0	1	3	71	-89	-18
2018-2019	0	-5	-5	44	0	4	4	52	-101	-49
Average	0	-2	-2	62	0	4	5	71	-102	-31









MBR0065 Page 1 of 1 10/23/2019 1:29:22PM